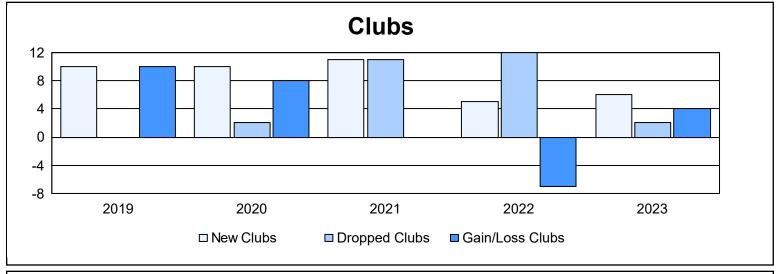
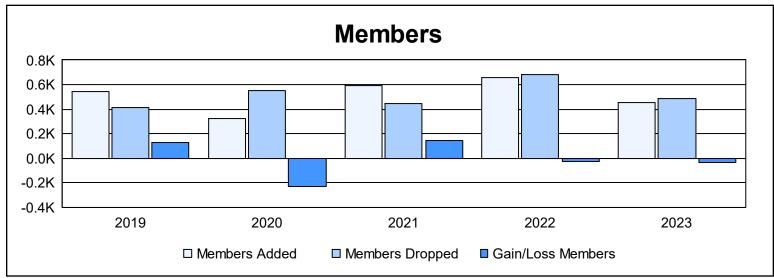
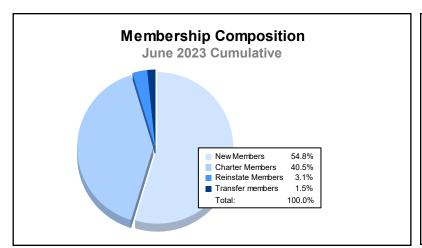
District S 2

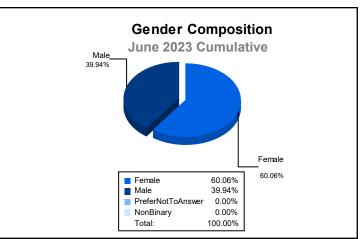
As of June 2023 Cumulative

Year	New Clubs	Dropped Clubs	Gain/ Loss Clubs	New Members	Charter Members	Reinstate Members	Transfer Members	Total Member Added	Total Members Dropped	Gain/ Loss Members
2018-2019	10	0	10	194	315	32	2	543	416	127
2019-2020	10	2	8	89	197	39	0	325	554	-229
2020-2021	11	11	0	327	240	15	12	594	449	145
2021-2022	5	12	-7	415	160	75	10	660	685	-25
2022-2023	6	2	4	249	184	14	7	454	490	-36
Average	8	5	3	255	219	35	6	515	519	-4









MBR0065 Page 2 of 2 5/10/2024 0:27:30PM